

Product Data Sheet

23 CF Premium Laboratory Freezer

ABT-HC-PLF-23

Product Descriptio

Our ABS Premium Lab Freezers deliver superior cooling to laboratory environments. Engineered with variable speed compressors (VSCs), these units feature ultra-quiet operation and significant energy savings. VSCs optimize energy consumption by self-adjusting to cooling demands. These compressors also deliver enhanced system performance and provide a longer lifespan than other compressor variations.

Enjoy the uniformity and speed of microprocessor temperature control and a full array of alarms to safeguard your products. Unit controllers also come with a battery backup to keep your data safe. Upgrade your laboratory environment with these premium freezers and welcome energy savings, noise reduction, smooth operation, and improved system performance to your work environment.

Image





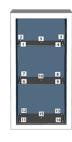
Certifications



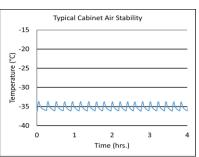
eral Description and Application	
storage capacity (cu. ft)	23
Door	Single Swing Solid Right Hinged Door(s)
Shelves	Five adjustable shelves with guard rail on back
Drawers	Optional pull-out drawers available
Mounting and Installation	4 preinstalled swivel casters, front casters locking
nterior lighting	Shielded, switched LED lighting, full coverage, balanced spectrum
Airflow Management	Non-applicable
External probe access	Rear wall port (3/4") dia.
nsulation	Cabinet is foamed-in-place with EPA compliant high density urethane foam
Exterior materials	White powder coated steel
Access control	Key Lock
General warranty	Two (2) years parts and labor warranty
Compressor warranty	Seven (7) years compressor warranty
Product Weight (lbs)	272
Shipping Weight (lbs)	331
Rated Amperage	7 Amps
Power Plug/Power Cord	NEMA 5-15 plug
Facility Electrical Requirement	110-120V AC: 15 A (minimum)
Agency Listing and Certification	ETL, C-ETL listed and certified to UL471 standard, hydrocarbon refrigerant safety

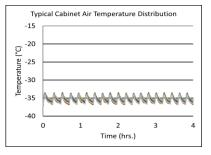
Uniformity ¹ (Cabinet air)	±0.7
Stability ² (Cabinet air)	±1.8
Maximum temperature variation	±1.8
(Cabinet air)	
Stability ² (Simulator ballast)	Non-applicable
Stability ² (Simulator bag)	Non-applicable
Temperature Rise after Short Door Openings	Non-applicable
Recovery after Short Door Openings	Non-applicable
Energy Consumption (KWh/day)	8.57
Average Heat Rejection (BTU/hr)	1710
Noise Pressure Level (dBA)	43 or less installed
Pull down time to nominal operating temp	78 min

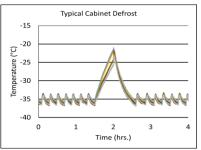
-35.4 -36.6 -33.7 -34.9 -36.0 -33.6 -35.0 -36.0 -33.6 -35.2 -36.3 -33.7 6 -35.3 -36.4 -33.6 -35.2 -36.3 -33.5 -35.7 -37.0 -33.5 9 -35.3 -36.6 -33.5 10 -35.4 -36.6 -33.6 11 -35.2 -36.4 -33.7 12 -35.5 -36.6 -33.7 -35.5 -36.6 13 -33.9 14 -35.6 -36.7 -33.8 -35.7 -36.9 -33.8 15 Bal N/A N/A N/A Bag N/A N/A N/A



Temperature Charts ⁴





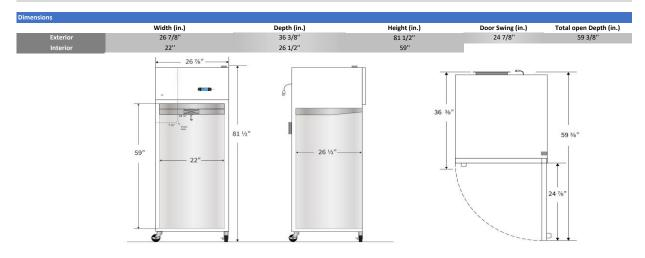


Performance data acquired at 22°C ambient, -35°C nominal set point in an empty cabinet with shelves using air probes, during stabilized steady state operation and a DAQ sampling rate of one measurement every 10 seconds

- 1 Uniformity is defined as the maximum variance in temperature across all probes at any point in time over the testing period
- 2 Stability is defined as the maximum variance in temperature experienced by any single probe over the testing period
- 3 Data per Energy Star test results or equivalent testing and calculation. Heat rejection based on daily averages, not continuous operation. Performance exceeds Energy Star requirements
- 4 Charts serve as representations of the product family, and actual performance may vary slightly

Refrigeration System	
Compressor	Hermetic, variable speed (VSC). Rated speed range: 2000-4500
Refrigerant	EPA SNAP compliant, R290
Condenser	Fin and tube design, high efficiency fan
Evaporator	Fin and tube design, high efficiency fan
Defrost	Cycle optimized, automatic

Deliose	cycle optimized, datomatic	
Controller, Configuration, Alarms and Mon	itoring	
Controller technology	Proportional Integral Derivative (PID) microprocessor with LCD display	
Battery Backup	24V high-capacity battery, controller, all alarms active, temperature monitoring DAQ and event logging active on battery backup	
Display technology	Non-applicable	
Digital Communication	RS-485 (MODBUS)	
Data Transfer	USB port for data transfer and software updates	
Chart Recorder	Non-applicable	
Adjustable Temperature Range	-35°C to -15°C	
External alarm connection	State switching remote alarm contacts	
Alarms	Alarm logging (last 100 entries) with Visual and audible indicators: Power failure, Temperature sensor failure, Battery voltage monitor and replacement, High / Low temperature, Door ajar.	
Controller probe	Bottle with glass bead thermal media	
Disclaimers Performance data acquired at 22°C ambient, -35°C nominal set point in an empty cabinet with shelves using air probes, during stabilized steady a DAQ sampling rate of one measurement every 10 seconds		
	1 - Uniformity is defined as the maximum variance in temperature across all probes at any point in time over the testing period 2 - Stability is defined as the maximum variance in temperature experienced by any single probe over the testing period 3 - Data per Energy Star test results or equivalent testing and calculation. Heat rejection based on daily averages, not continuous operation. Performance exceeds Energy Star requirements 4 - Charts serve as representations of the product family, and actual performance may vary slightly	



Contact		
Customer Service	800-648-4041 Option 3	customerservice@horizonscientific.com
Technical Service	800-648-4041 Option 5, Parts Option 4	technicalservice@horizonscientific.com

Rev_0811202